

SPECIFICATION SHEET for AMMONIA SENSOR with FAST RESPONSE **TYPE NH3/SR-1000-S**

PERFORMANCE CHARACTERISTICS

Nominal Range	0 – 1000 ppm	
Maximum Overload	2000 ppm	
Expected Operation Life	2 years in air	
Output Signal	25 ± 8 nA/ppm	
Resolution	4 ppm	
Temperature Range	- 10 ℃ to 40 ℃	
Pressure Range	Atmospheric 1)	
Pressure Coefficient	No data	
T ₉₀ Response Time	< 35 sec	
Relative Humidity Range	15 % to 90 % R.H.	
	non-condensing	
Baseline	0 ppm ± 16 ppm	
Maximum Zero Shift (+20℃ to +40℃)	-32 ppm	
Typical Long Term Output Drift	< 5% per 6 months	
Recommended Load Resistor	10 Ohm	
Bias Voltage	Not allowed	
Repeatability	< 3 % of signal	
Output Linearity	< 5 % full scale	
Humidity Effect 2)	< 16 ppm	

¹⁾ no data for deviations

CROSS-SENSITIVITY DATA

Interfering Gas	Concentration	Reading
СО	300 ppm	0 ppm
H_2	200 ppm	0 ppm
SO ₂ 3)	20 ppm	-7 ppm
H ₂ S ³⁾	20 ppm	7 ppm
NO 3)	20 ppm	-1 ppm
NO ₂ 3)	20 ppm	-20 ppm
Cl ₂	20 ppm	-55 ppm
CO2	2 %	0 ppm
SiH ₄	10 ppm	0 ppm

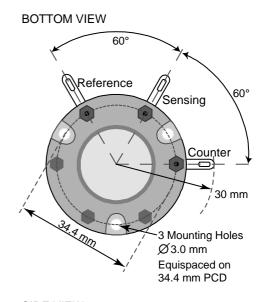
³⁾ Long term exposures and high concentrations may affect the performance characteristics

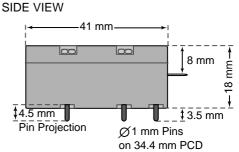
Performance data conditions: 20 ℃, 50% RH and 1013 mbar

PHYSICAL CHARACTERISTICS

Weight	~ 27 g
Position Sensitivity	None
Storage Life	Six months in
	container
Recommended Storage	5 ℃ – 20 ℃
Temperature	
Warranty Period	12 months from date
	of dispatch

Slim-Size Outline Dimensions





APPLICATIONS

Leak Detection Safety and Environmental Control

REV.: 3/2007 Page 1 of 1

Phone: +41 43 311 72 00 Fax: +41 43 311 72 01 Email: info@membrapor.ch www.membrapor.ch

MEMBRAPOR AG Birkenweg 2 CH-8304 Wallisellen Switzerland

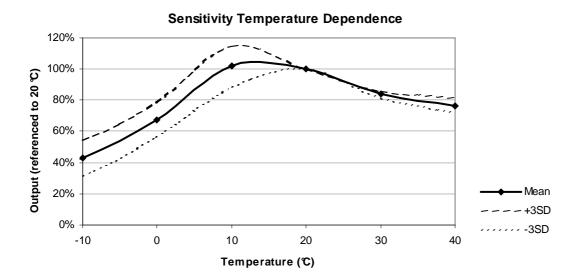
abrupt changes in rel. humidity causes a short term transient signal

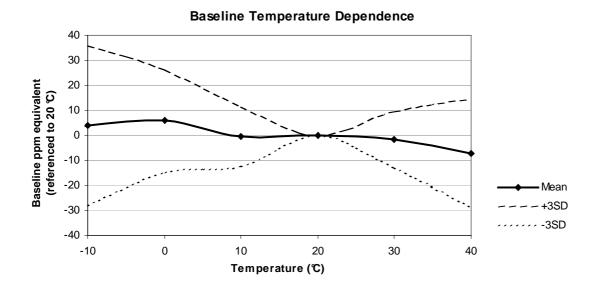


SPECIFICATION SHEET for AMMONIA SENSOR with FAST RESPONSE TYPE NH3/SR-1000

TEMPERATURE DEPENDENCE

The output of an electrochemical sensor varies with temperature. The graphs below show the variation in output with temperature for this type of sensor. The results are shown in the graphs as a mean for a batch of sensors, along with confidence intervals corresponding to ± 3 times the standard deviation. The sensitivity dependence is expressed as a percentage of the signal at 20 °C. The shift in bas eline is shown in ppm referenced to 20 °C.





The data contained in this document is for guidance only. Membrapor AG accepts no liability for any consequential losses, injury or damage resulting from the use of this document or the information contained within it. The data is given for guidance only. Customers should test under their own conditions, to ensure that the sensors are suitable for their own requirements.

REV.: 3/2007 Page 2 of 2

Phone: +41 43 311 72 00 Fax: +41 43 311 72 01 Email: info@membrapor.ch www.membrapor.ch